Milbon Co., Ltd. FY2020 Financial Results Presentation Materials



February 12, 2021

Copyright © 2021 Milbon. All rights reserved.

Find Your Beauty MILBON

Table of Contents

- P2 Consolidated Operating Results
- P3 Consolidated Net Sales by Product Category
- P14 Consolidated Statement of Earnings
- P15 Consolidated Trends in Capital Expenditures and R&D Expenses
- P16 Trends in FPs, Market Related Data
- P17 Consolidated Net Sales in Japan and Overseas
- P18 Consolidated Operating Income in Japan and Overseas
- P19 Outlook of Overseas Subsidiaries
- P22 Appendix
- P23 Milbon Group Initiatives for FY2021 (62nd term)

Copyright © 2021 Milbon. All rights reserved.

Find Your Beauty **MILBON**

Consolidated Operating Results

- Although sales for the full year were lower than the year before due to COVID-19, the revised sales figures for both domestic and overseas were achieved. Sales in China and South Korea were positive year-on-year.
- Profits declined due to a decrease in sales volume and an increase in fixed costs such as personnel expenses.

Increase/ Increase/ FY2020 % total FY2019 % total Decrease Decrease ratio (%) 35,725 36,266 Net sales 100.0 100.0 (541)(1.5)23,711 23,385 (326) 65.4 65.5 Gross profit (1.4)0.2 SG&A expenses 16,959 46.8 16,990 47.6 30 6,751 6,394 (357) (5.3)Operating income 18.6 17.9 6,231 5,791 16.2 (440)(7.1)Ordinary income 17.2 Profit attributable to (6.9)4,517 12.5 4,204 11.8 (313)owners of parent

(Unit: million yen)

Consolidated Net Sales by Product Category [Hair Care Products (1)]

Consolidated Net Sales

(Unit: million yen)

FY2019	FY2020	Increase/ Decrease	Increase/ Decrease ratio (%)
21,328	21,135	(192)	(0.9)

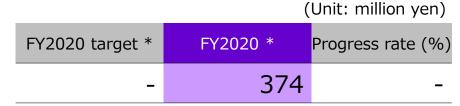
- Even in COVID-19 crisis, sales of hair care products remained almost unchanged, down 0.9% YoY, supported by needs for take-home products. Domestically, salons' heightened awareness of take-home product sales due to the prolonged customer visit cycle and the launch of milbon:iD, an e-commerce website launched in June, helped to create new channels.
- In the premium brands, sales of "Aujua" grew due to increased sales of take-home products, mainly repeat customers. The number of salons of "Global Milbon" increased due to introducing a new small-lot bundle. As a result, sales of premium brands grew 5.8% YoY.
- In the professional brands, sales of the "Cronna" brand increased due to the popularity of the "Cronna Ice Spa Shampoo Orange" launched in March, but new products of other brands were not introduced as expected due to restrictions on activities during the period of restraint, resulting in a 6.8% YoY decline in the overall professional brand.

Consolidated Net Sales by Product Category [Hair Care Products (2)]

New Products FY2020

Aujua Scalpcare Series Fortice Line

A scalp care series that approaches Ageing Bacteria present on the scalp to curb complex aging damage of the hair and scalp.



Cronna Ice Spa Shampoo Orange

A carbonated foam shampoo below the freezing point that continues to cool while eliminating the summerspecific worries of smell and stickiness of the scalp.

(Unit: million yen)

FY2020 target *	FY2020 *	Progress rate (%)
-	139	-





March 10, 2020 Debut

Consolidated Net Sales by Product Category [Hair Care Products (3)]

New Products FY2020

Door

A new hair styling brand that meets the desire of the social media native^{*1} (Gen Z) to express themselves freely that they want at that time.

(Unit: million yen)

FY2020 target *2	FY2020 *2	Progress rate (%)
-	106	-



*1 Today's young people have grown up in an environment surrounded by smartphones, PCs, and other devices since their birth.
*2 From the first quarter of FY2020, consolidated gross sales figures are used. Figures for the first quarter of FY2019 have also been retroactively applied.

Copyright © 2021 Milbon. All rights reserved.

Find Your Beauty MILBON

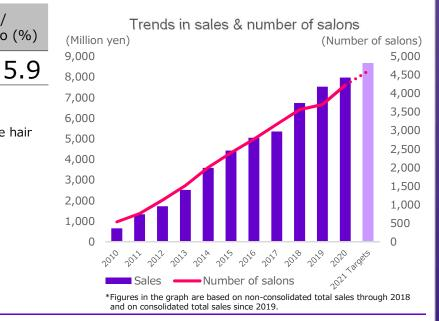
A Premium Brand, Aujua

Steady growth due to continuing popularity even in the Covid crisis

(Unit: million yen)

Number of sa	(Unit: salons)		
FY2019 *1	FY2020 *1	Increase/ Decrease	Increase/ Decrease ratio (%)
3,698	4,222	524	14.2

Aujua



FY2019 *2FY2020 *2Increase/
DecreaseIncrease/
Decrease7,5197,9604415.9

Brand concept

A hair care brand that nurtures the beauty of Japanese women's hair, born from the climate, culture and hair characteristics of Japan

Consolidated gross sales

What is Aujua?

Hair care that supports beauty, now and into the future, by addressing each individual's hair and skin concerns and choosing the most appropriate item for that time. This is Aujua.

Product range

A wide-ranging line-up that suits the hair texture of individual customers •5 series Eternal stage series Aging care series Hair care series Scalp care series Climatic care series •15 lines •96 items

*1 Calculated based on the past year's shipment results for both Japan and overseas.

*2 From the first quarter of FY2020, consolidated gross sales figures are used. Figures for the first quarter of FY2019 have also been retroactively applied.

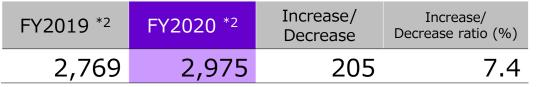
6

A Premium Brand, Global Milbon

Sales grew along with the expansion of the number of salons in each country.

Number of salons(Unit: salons)FY2019 *1FY2020 *1Increase/
DecreaseIncrease/
Decrease ratio (%)7,6749,9162,24229.2(Unit: million yen)

milbon							_
milBon	milbon	milbon	milbon	milbon	MILBON		milbon
Manage and Andrews	Microsoft Instantion The Oracle	Historical Street	Territoria Territoria Territoria	Transmission Transmission Transmission Transmission Transmission Transmission	HEAT	Harrison Harrison Harrison Harrison Harrison	4,9



Brand concept

A system hair care brand that cultivates the "unique beauty" of each individual, with 360° shiny hair

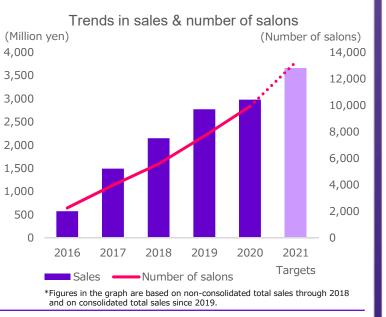
Countries with salons

Japan, USA, Hong Kong, China, Thailand, Taiwan, Turkey, Malaysia, Vietnam, Indonesia, the Philippines, Singapore, Germany, Korea

What is "Global Milbon"?

We conducted an in-depth analysis of the inner structure of the hair of women from 20 countries around the world, using our proprietary CT scanning technology, and discovered a universal form of hair damage. Accordingly, we developed a hair care line containing ingredients capable of repairing such damaged hair and increasing the density within each strand of hair.

"Global Milbon" is a system hair care product for developing shiny, beautiful hair from the core.



*1 Calculated based on the past year's shipment results for both Japan and overseas.

*2 From the first quarter of FY2020, consolidated gross sales figures are used. Figures for the first quarter of FY2019 have also been retroactively applied.

7

Consolidated Net Sales by Product Category [Hair Coloring Products (1)]

Consolidated Net Sales

(Unit: million yen)

FY2019	FY2020	Increase/ Decrease	Increase/ Decrease ratio (%)
12,994	12,594	(400)	(3.1)

- The fashion color product "Ordeve Addicthy", which has been growing since its launch in 2017, continues to perform well. Design colors that can only be done at salons are popular, and the need for bleach colors is becoming established, and there is also a tendency for gray hair to enjoy designs using bleach agents. Despite the continued decline in fashion color product "Ordeve", the popularity of "Addicthy" contributed to the growth in sales of fashion color products as a whole, resulting in a 3.0% increase YoY.
- The gray color product "Ordeve Seedil", launched in 2019, was specialized in cold colors. Although addition of new warmer colors to broaden the range of responses in FY2020, adequate proposals could not be done stemming from restricted activities and continuing fierce competition. As a result, sales of gray color products as a whole decreased in 10.7% YoY.

Consolidated Net Sales by Product Category [Hair Coloring Product (2)]

Core Product FY2020

Ordeve Addicthy

Erases red-tinged brown with high saturation blue. With clear and transparent color expression, it lets customers freely realize individual hair color designs.

(Unit: million yen)

FY2019 *	FY2020 *	Increase/ Decrease	Increase/ Decrease ratio (%)
4,029	4,630	601	14.9



Ordeve Seedil

A gray-hair coloring product for gentle dyeing. Does not irritate the scalp, allowing adult women who have repeatedly used grayhair coloring products to continue enjoying and feel secure about hair coloring.

(Unit: million yen)

FY2019 *	FY2020 *	Increase/ Decrease	Increase/ Decrease ratio (%)
382	641	259	-



A Premium Organic Brand, Villa Lodola (1)

While steady growth in the number of salons, sales declined

(Unit: salons)

Number of salons

FY2019	FY2020	Increase/ Decrease	Increase/ Decrease ratio (%)
9,015	10,128	1,113	12.3

Consolidated gross sales (FY2020 9 months) (Unit: million yen)

FY2019 *	FY2020 *	Increase/ Decrease	Increase/ Decrease ratio (%)	(M
1,187	1,101	(85)	(7.2)	- 1,4 - 1,2

Brand concept

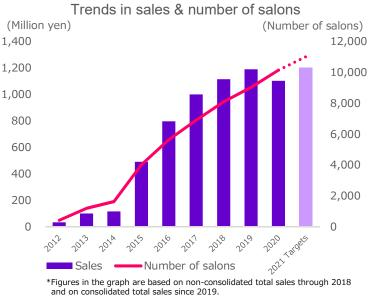
Nurtured in the soil of Italy, these gifts from nature bring out the authentic beauty of your hair and scalp.

What is Villa Lodola?

Based on the concept of "Beauty, the Organic Way," Villa Lodola is a true organic brand that thoroughly cares about the natural environment not only for the product itself but also in its container, production phase and promotional tools.

All of the products are certified by ICEA, an Italian authority. Villa Lodola supports organic choices, with hair care products nurtured in the soil of Italy, bringing out true beauty.





A Premium Organic Brand, Villa Lodola (2)

Core Product

Villa Lodola Color

With 92% natural ingredients, the product's formulation utilizes the power of plants. It brings comfort of an organic product across all aspects, including during application, the finish and continued use.

Consolidated gross sales

(Unit: million yen)

FY2019 *	FY2020 *	Increase/ Decrease	Increase/ Decrease ratio (%)
882	827	(55)	(6.3)



FY2015 Debut

Consolidated Net Sales by Product Category [Cosmetic Products]

Consolidated Net Sales

(Unit: million yen)

FY2019	FY2020	Increase/ Decrease	Increase/ Decrease ratio (%)
165	360	195	-

- Due to limitations on activities, such as the inability to carry out large-scale events, sales promotion activities were not sufficiently carried out, and sales did not reach the expected level.
- Due to implementation such as questionnaire surveys on cosmetics to salon customers and reviewed lineup of starter kits, number of salons were expanded and greatly exceeded the annual target of 500.

New Products Imprea Whitening Laser Shot

A whitening solution that directly approaches the origin of spots, like targeted by a laser. It suppresses the formation of melanin and prevents spots and freckles. (Unit: million yen)

FY2020 target*	FY2020*	Progress rate (%)	a that a	
 -	52	-	February 7, 2020 Debut	

A Cosmetics Brand, Imprea

Progress in creating new channels while activities were restricted

Number of sa	Number of salons (Unit: salons)							
FY2019 *1	FY2020 *1	Increase/ Decrease	Increase/ Decrease ratio (%)					
200	200 645 445		222.5					
Consolidated	Consolidated gross sales (Unit: million yer							
FY2019 *2	FY2020 *2	Increase/ Decrease	Increase/ Decrease ratio (%)					



Brand concept

The brand concept of Imprea is "Revolutionize Your Aura with your Professional Stylist". We will provide new beauty value by leveraging Professional Stylists' ability to provide solutions, which is one of the strengths of them.

What is Imprea?

Imprea is a salon exclusive brand created through joint research by KOSÉ, which specializes in skin research, and Milbon, which specializes in hair research. We will improve the complexion by establishing a good balance between the "corner-layer keratin" on the surface of the skin, which holds the key to complexion.

"Revolutionize Your Aura with your Professional Stylist"

Through communication that takes advantage of strength as a beautician, we propose impressions that comprehensively capture hair and face through beauticians, and deliver " Change Your Impression " to customers.

*1 Calculated based on the past year's shipment results.

*2 From the first quarter of FY2020, consolidated gross sales figures are used. Figures for the first quarter of FY2019 have also been retroactively applied.

Consolidated Statement of Earnings (FY2020)

<consolidated earnings="" of="" statement=""> (Unit: million yen)</consolidated>									
	FY2019	% to sales	FY2020	% to sales					
Sales	36,266	100.0	35,725	100.0					
Cost of sales	12,554	34.6	12,339	34.5					
Gross profit	23,711	65.4	23,385	65.5					
SG&A expenses	16,959	46.8	16,990	47.6					
Operating income	6,751	18.6	6,394	17.9					
Ordinary income	6,231	17.2	5,791	16.2					
Profit attributable to owners of parent	4,517	12.5	4,204	11.8					

Concolidated Chatement of Famings

<Breakdown of net sales by product category>

		(Un	it: r	niilie	on y	en.
--	--	-----	-------	--------	------	-----

	FY2019	FY2020	% to sales	Increase/ Decrease	Increase/ Decrease ratio (%)
Hair care products	21,328	21,135	59.2	(192)	(0.9)
Hair coloring products	12,994	12,594	35.3	(400)	(3.1)
Permanent wave products	1,515	1,372	3.8	(142)	(9.4)
Cosmetic products	165	360	1.0	195	118.3
Others	263	262	0.7	(0)	(0.3)

<major factors="" for="" th="" the<=""><th>increase/decrease></th></major>	increase/decrease>
[SG & A expenses]	

 Travel expenses and market development expenses temporarily decreased due to COVID-19

• Increase in personnel expenses due to new hiring, salary increase, etc.

 Increase in logistics costs due to an increase in sales of direct delivery products (premium brands)

Consolidated Trends in Capital Expenditures and R&D Expenses

(Unit: million yen)

Category		FY2016	FY2017	FY2018	FY2019	FY2020
Capital expenditures		4,262	1,570	1,149	1,605	1,917
Depreciation and amortization		1,077	1,272	1,370	1,453	1,562
	Amount	1,232	1,422	1,479	1,534	1,581
R&D exp.	% to sales	4.2	4.3	4.2	4.2	4.4

FY2020 CAPEX Main Items (Plan)

- Establishment of sales office in Niigata
- Plant equipment: compounding and filling (vacuum emulsification, etc.)
- Part of expenditure for establishment of a plant in China

Trends in Fieldpersons (FPs), Market Related Data

Fieldpersons trends (by country) (Number of FPs / As of January 1, the beginning of the fiscal year (As of December 21 for 2017 and before))

	2016	2017 *1	2018	2019	2020
JAPAN	249	258	269	279	297
	102	105	111	108	100
USA	9	12	13	13	17
MILBON USA, INC.	63	48	48	50	27
CHINA	18	19	22	21	30
Milbon Trading (Shanghai) Co., Ltd.	40	50	62	70	50
KOREA	20	23	25	30	32
Milbon Korea Co., Ltd.	80	84	82	77	79
Others * ²	25	33	33	35	38
	37	31	37	39	34

Upper column: Number of FPs (persons) Lower column: Sales per FP (million yen)

(As of December 31, 2020) 10 FPs joined in October 2019, and are

assigned on site

40 FPs joined in April 2020, and are currently in training

0 FPs joined in October 2020 no recruitment activities in autumn

(The above 50 FPs are not included in the left chart.)

Market Related Data (Japan)

	FY2016	Remarks
Number of business establishments (households)	172,304	Bureau economy census of ministry statistics of public management
Number of workers	443,241	
Number of beauty customers (thousand people)	37,023	Statistics Bureau, Ministry of Internal Affairs and Communications: Population statistics as of October 1st of each year Population statistics for females aged 15 to 64

Data in the Ministry of Health, Labour and Welfare's Ministry of Health, Labour and Welfare administrative report, which had been used for the number of salons and beauticians in the "Market Trends," until FY2020 Q1 was judged to differ greatly from the actual situation. Accordingly, the number of business establishments and number of workers are shown in the data from the Economy Census of the Statistics Bureau of the Ministry of Internal Affairs and Communications. The number of workers includes workers other than those with a beautician license.

*1 Because FY2017 was an irregular accounting period, performance is calculated with adjusted amounts for a 12-month period. *2 Thailand, Vietnam, Malaysia, Taiwan, Hong Kong, Turkey, Indonesia, the Philippines, Singapore, Germany and others

Consolidated Net Sales in Japan and Overseas

FY2020

(Unit: million yen)

			FY2019		FY2020		Increase/	Increase/ Decrease ratio	Changes in Local currency base *1
			Net Sales	% to sales	Net Sales	% to sales	Decrease	(%)	(%)
Consolidated Net Sales		36,266	100.0	35,725	100.0	(541)	(1.5)	(1.1)	
	JAPAN		30,409	83.8	29,880	83.6	(528)	(1.7)	(1.7)
	Overse	as	5,857	16.2	5,844	16.4	(12)	(0.2)	2.4
		USA	657	1.8	464	1.3	(192)	(29.3)	(27.8)
		CHINA	1,488	4.1	1,528	4.3	39	2.7	5.2
		KOREA	2,334	6.4	2,543	7.1	209	9.0	13.2
		Other *2	1,377	3.8	1,307	3.7	(69)	(5.1)	(4.7)

*1 Figures are the rates of change in real terms on a local currency basis. Current exchange rates of 106.76 yen to the U.S. dollar, 15.44 yen to the Chinese yuan, and 0.0901 yen to the Korean won

*2 Thailand, Vietnam, Malaysia, Taiwan, Hong Kong, Turkey, Indonesia, the Philippines, Singapore, Germany and others

Consolidated Operating Income in Japan and Overseas

FY2020

(Unit: million yen) Increase/ FY2019 FY2020 Decrease ratio Increase/ Decrease Operating Operating Operating Operating (%) income ratio(%) Income Income income ratio(%) Consolidated 6,751 18.6 6,394 17.9 (357)(5.3)**Operating Income** 6,177 20.3 5,989 20.0 JAPAN (188)(3.0)9.8 405 6.9 574 (168)(29.4)**Overseas** (65.1)(252)(38.4)(302)(50)USA CHINA 343 23.0 292 19.2 (50)(14.6)29.1 25.4 (4.9)KOREA 678 645 (33)Other * (195)(14.2)(230)(17.6)(34)

* Thailand, Vietnam, Malaysia, Taiwan, Hong Kong, Turkey, Indonesia, the Philippines, Singapore, Germany and others

Outlook of Overseas Subsidiaries (1)

Figures in the text are based on local currency.

USA (MILBON USA)

- Although economic activity resumed around June, several regions conduct lockdown again in the fourth quarter (October to December). As a result, annual sales decreased 27.8% YoY.
- "Global Milbon" was especially popular for take-home product. (Take-home product : In-store use = 73%: 27% in 2019, 83%: 17% in 2020)
- Strengthen communication with salons by holding 301 online seminars only in the second half of the fiscal year (July to December) under the circumstances of COVID-19
- Achieved the annual target of 300 salons with a total of 517 salons for the hair coloring product "Sophistone"

Outlook of Overseas Subsidiaries (2)

Figures in the text are based on local currency.

CHINA (Milbon China)

- In China, the impact of COVID-19 began in January, earlier than in other countries. In February, sales declined by more than 80% YoY, but recovered rapidly, achieving a 5.2% YoY increase in sales for the full fiscal year.
- During the period when the salon activities were restricted, Milbon's activities, such as conducting education on basic coloring skills and study sessions on proposal abilities as a beauty professional, are well appreciated by salons and hair designers, and gain the deep trust.
- Styling products, which have been used in many seminars held by top designers and have become popular, continue to perform well. Hair care sales increased steadily (+25.5% YoY) in conjunction with salon education activities, thanks to improved awareness among general customers and strong product reputation.

Outlook of Overseas Subsidiaries (3)

Figures in the text are based on local currency.

KOREA (Milbon Korea)

- Sales of the hair coloring products, which account for more than 70% of sales in Milbon Korea, continued to be strong, rising 13.7% YoY. In addition, sales of hair care products also grew strongly, rising 13.1% YoY, resulting in an overall increase in sales of 13.2% YoY.
- In hair coloring products, "Ordeve Addicthy" is particularly popular, and it has strong support from young beauticians who make full use of digital, such as video distribution services and SNS.
- In hair care products, the company held workshops for distributor sales prior to the launch of "Global Milbon" in July. As a result, the company steadily acquired the number of salons and sales of other products grew. "Aujua" also performed well, and the growth of these products contributed to sales expansion in hair care products.
- For the first time, Milbon Korea tries new graduate recruitment from a non-beauty school, and plans to conduct new employee training over a 6-month period. Develop human resources and diversify human resources as the foundation for future growth.

<Appendix> Hair Care Brand Positioning Map



Milbon Group Initiatives for FY2021 (62st term)

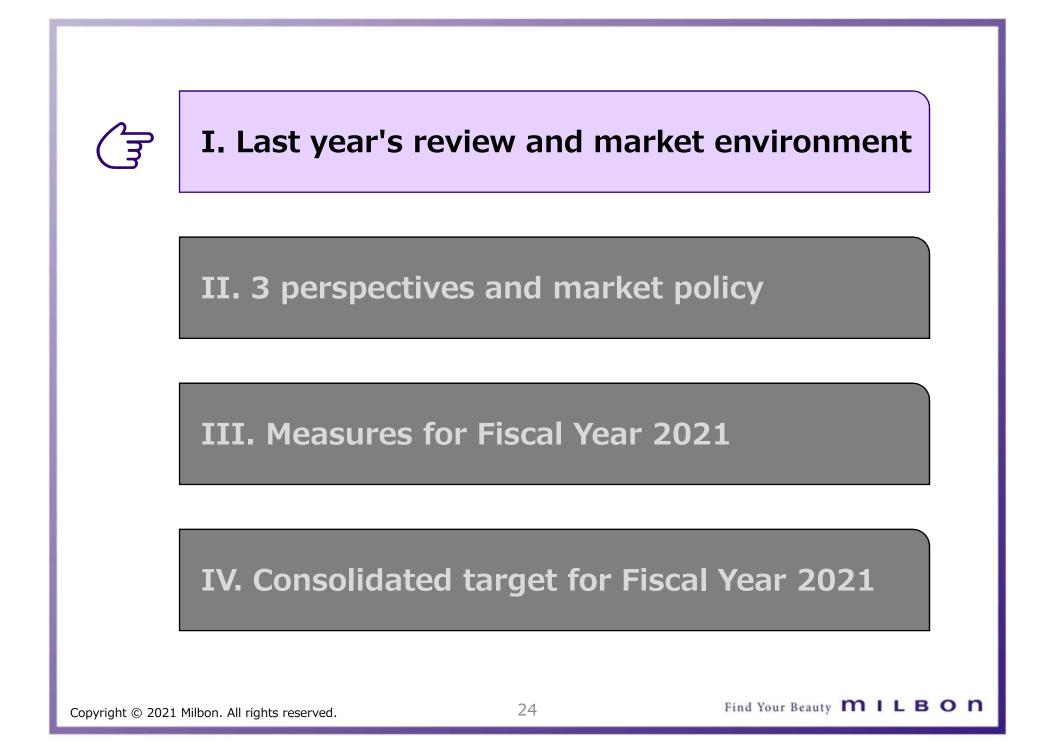
Ryuji Sato, President and CEO

I. Last year's review and market environment

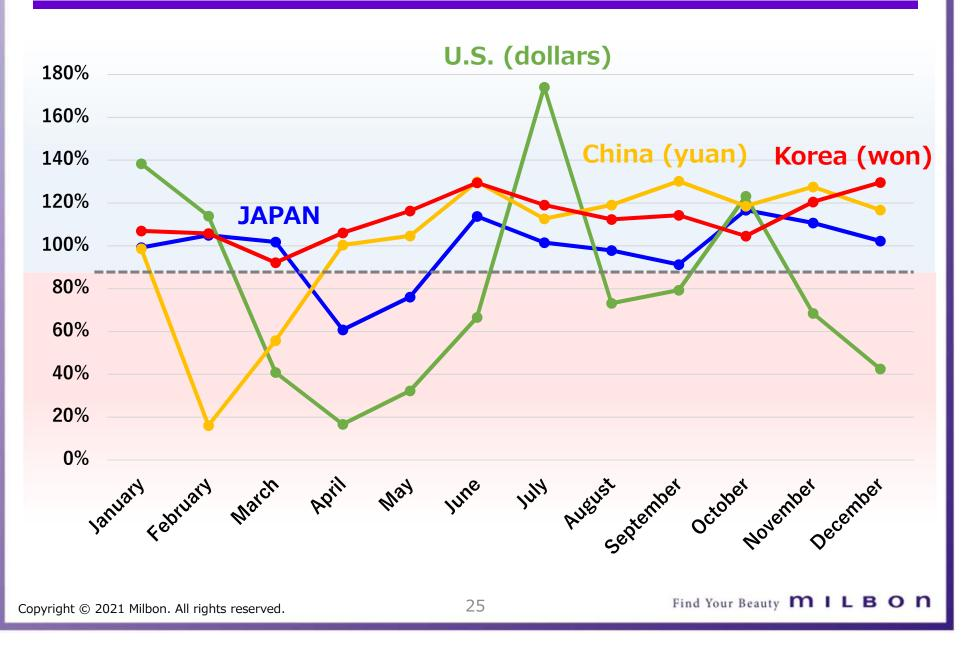
II. 3 perspectives and market policy

III. Measure for Fiscal Year 2021

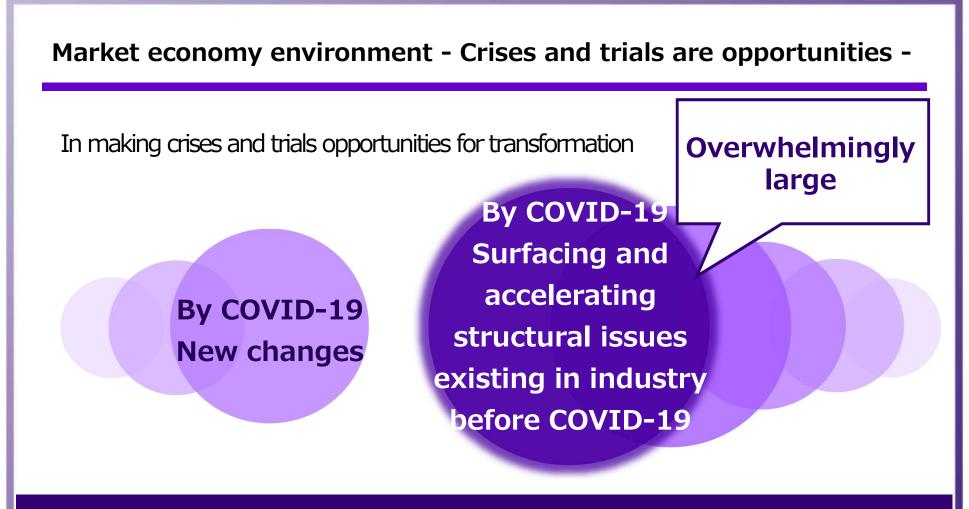
IV. Consolidated target for Fiscal Year 2021



Looking back at the 2020 COVID-19 crisis –Monthly changes in sales YoY



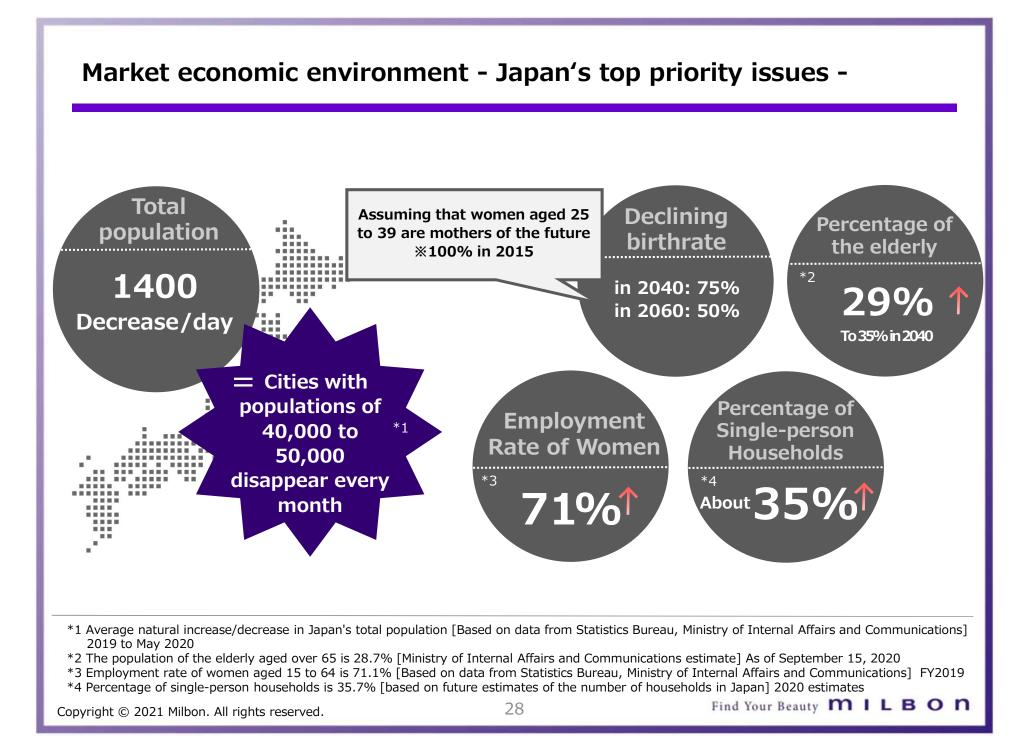




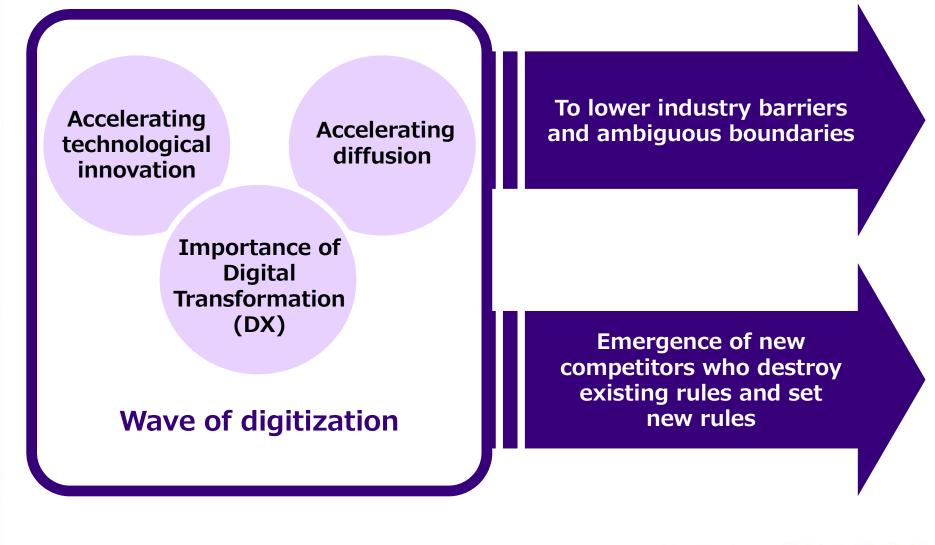
It is important to concentrate on the essential without being confused by the temporary trend by COVID-19

Copyright © 2021 Milbon. All rights reserved.

Find Your Beauty **MILBON**

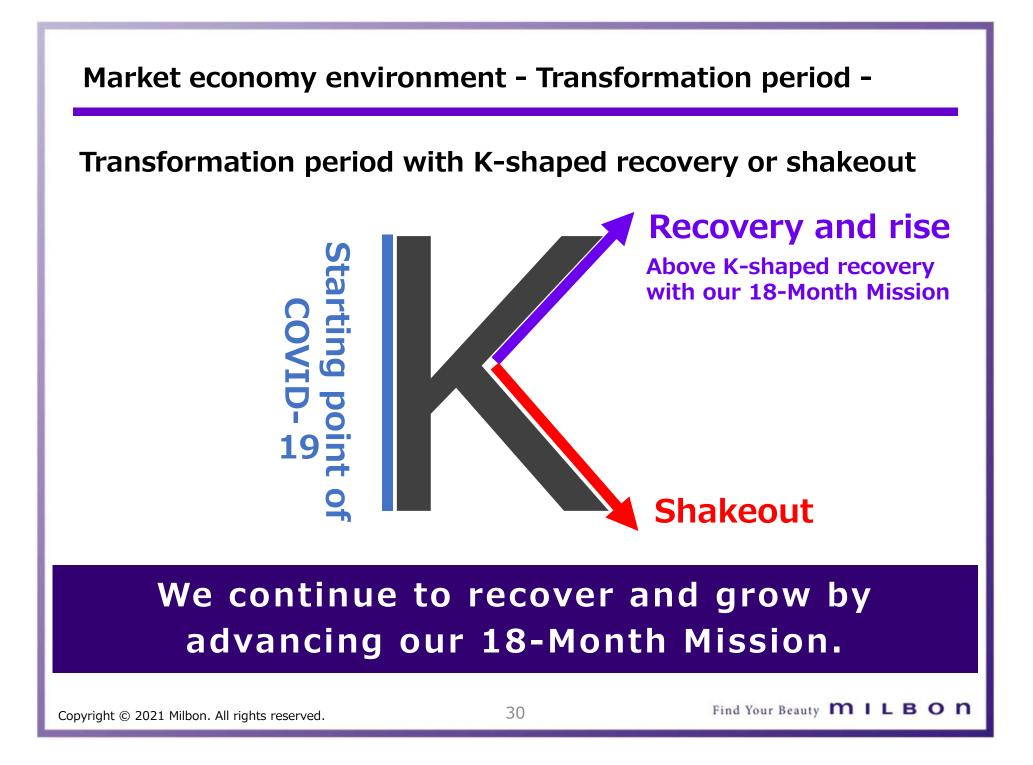


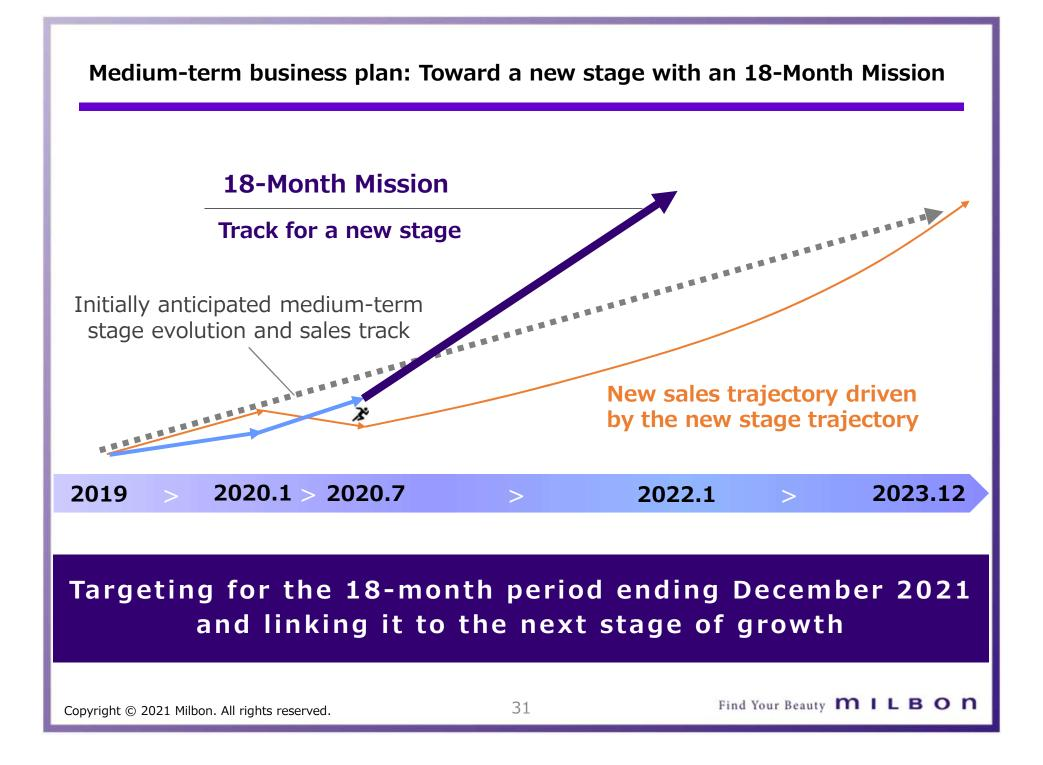
Market economy environment - The wave of digitization (Business model reform) -



Copyright © 2021 Milbon. All rights reserved.

Find Your Beauty **MILBON**

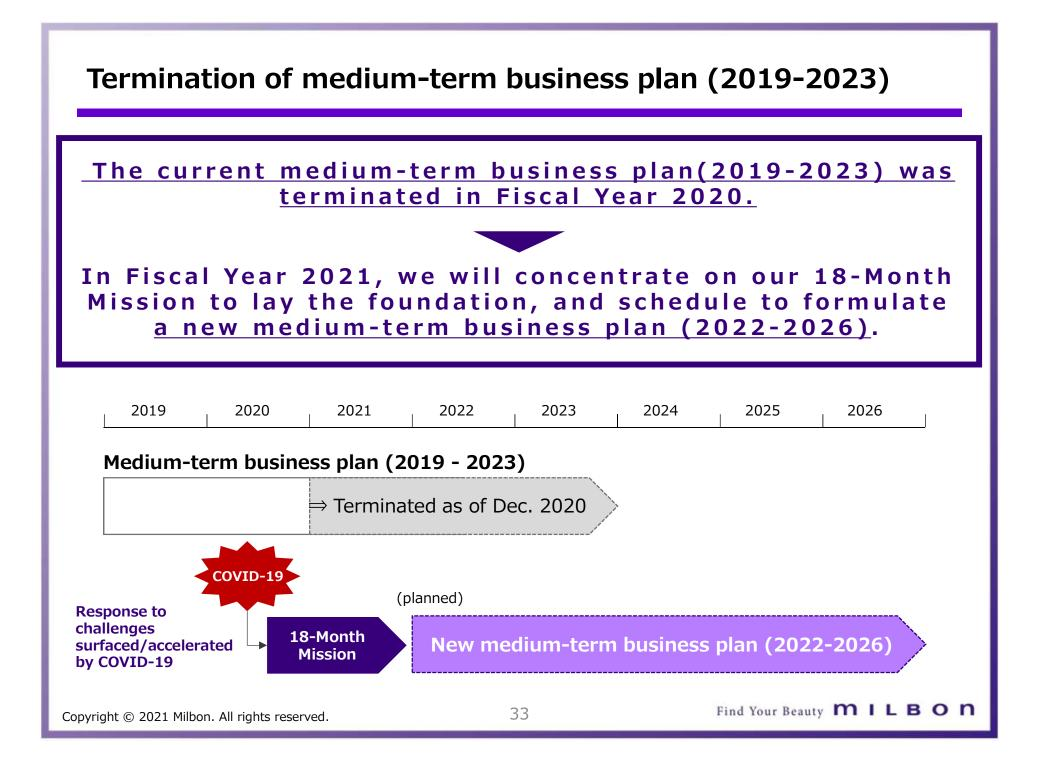




Efforts for 18-Month Mission

The company is promoting efforts for 25 missions in 4 stages: store sales, education, products, and in-house measures.





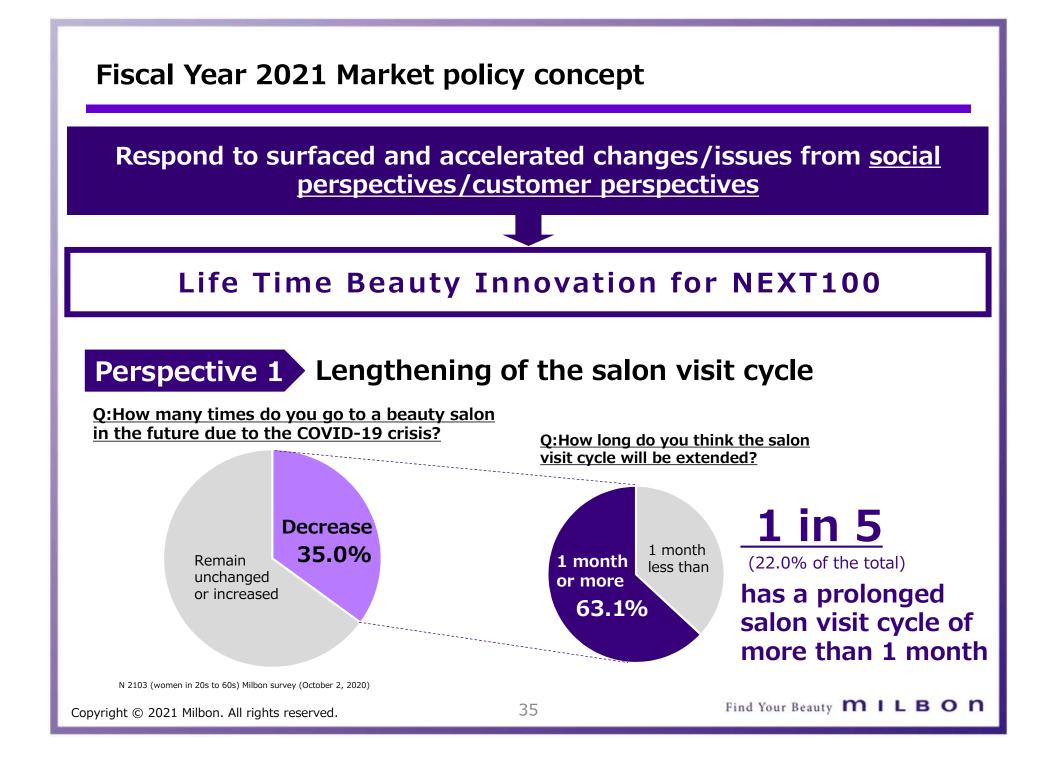
I. Last year's review and market environment



II. 3 perspectives and market policy

III. Measures for Fiscal Year 2021

IV. Consolidated target for Fiscal Year 2021



Fiscal Year 2021 Market policy concept

Perspective 2 Acceleration of neighborhood consumption [Rate of recovery by residence] * Comparison between 2019 and 2020 [Trends in the number of visitors] (万人) Metropolitan 50 15-20% Recovery rate (%)* % total (%) reduction areas 40 Jul. Jul. Oct. Oct. [Ginza Station] 30% reduction Less than 10 km 84.3 88.8 39.1 37.3 30 88.0 Less than 10-20 km 72.8 33.2 32.6 76.8 14.7 14.9 20 65.9 Less than 20-30 km 40.5 58.3 13.0 15.2 More than 30 km 10 Total Average Average Total 80.3 68.3 100.0 100.0 0 3 9 10 11月 2 8 Near residentia Be back 100% Recovery rate (%)* % total (%) areas Jul. Oct. Jul. Oct. [Kichijoji Station] Less than 10 km 941 108.1 75.9 74.6 The visitor 3 99.2 14.9 Less than 10-20 km 15.4 population recovered in "Near residential 96.3 106.3 6.3 6.4 Less than 20-30 km 2 areas" compared to 51.5 29 3.5 76.3 More than 30 km "Metropolitan areas" Total Average Average Total 92.8 107.1 100.0 100.0 0 **KDDI Location Analyzer** 2 3 4 5 8 9 10 11月 6 7 Find Your Beauty **MILBON** 36 Copyright © 2021 Milbon. All rights reserved.

Fiscal Year 2021 Market policy concept

Perspective 3 Increased the value & expectations for buying-place

Needs for buying-place

Cosmetics shopping are	Buying-pl	ace stress		
	Total	Unit price 5,000 yen \sim	Unit price 7,000 yen \sim	20s
Having trouble with where to buy cosmetics	9.3%	10.6%	9.2%	19.3%
Difficult to purchase for counseling cosmetics	15.9%	19.2%	20.7%	23.3%
Cosmetics				

Cosmetics proposals b	Expectations fo	or buying places		
	TotalUnit price5,000 yen		Unit price 7,000 yen \sim	20s
Expectations as a place to receive advice on cosmetics	12.2%	16.3%	15.2%	19.3%
feeling easy to purchase cosmetics due to closeness	9.6%	9.8%	9.5%	13.2%

N 1794 (women in 20s to 60s) Milbon survey (September 15, 2020)

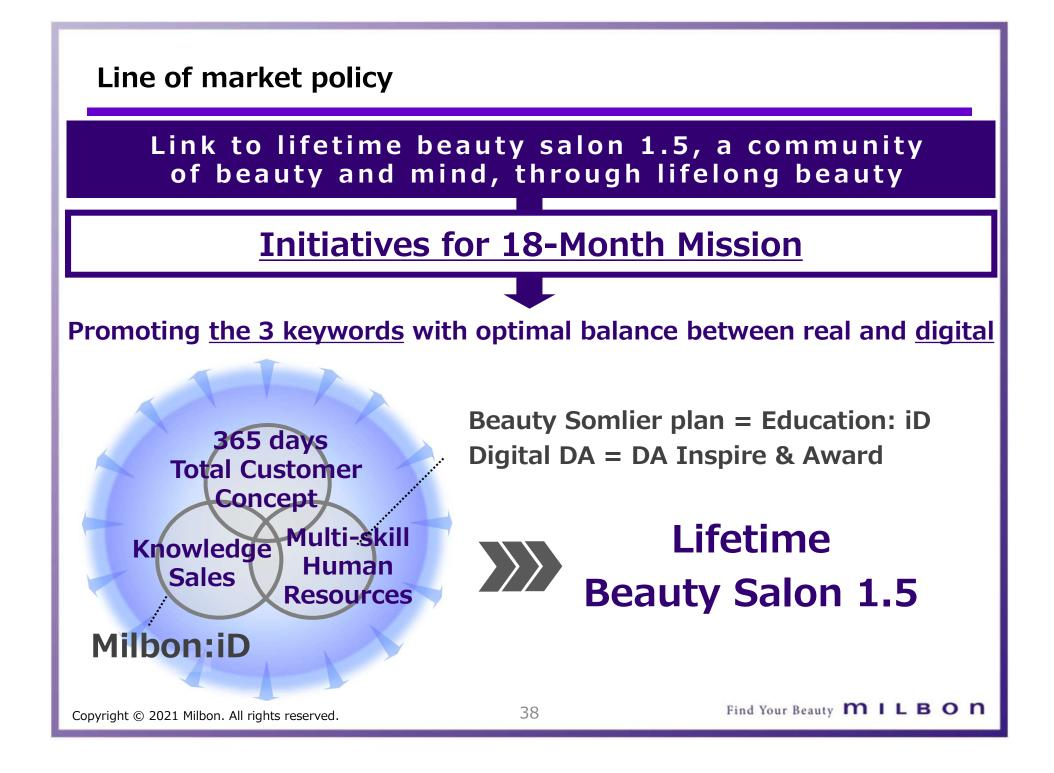
Needs for 1-stop shopping

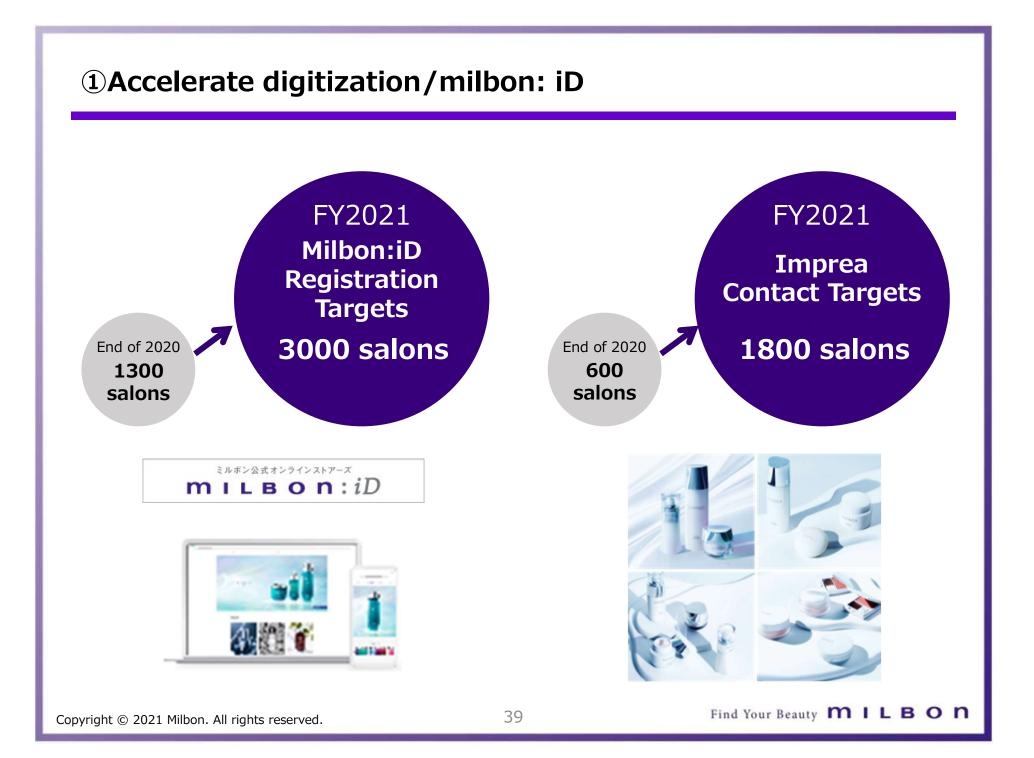
Q:What is the change in the importance in shopping?



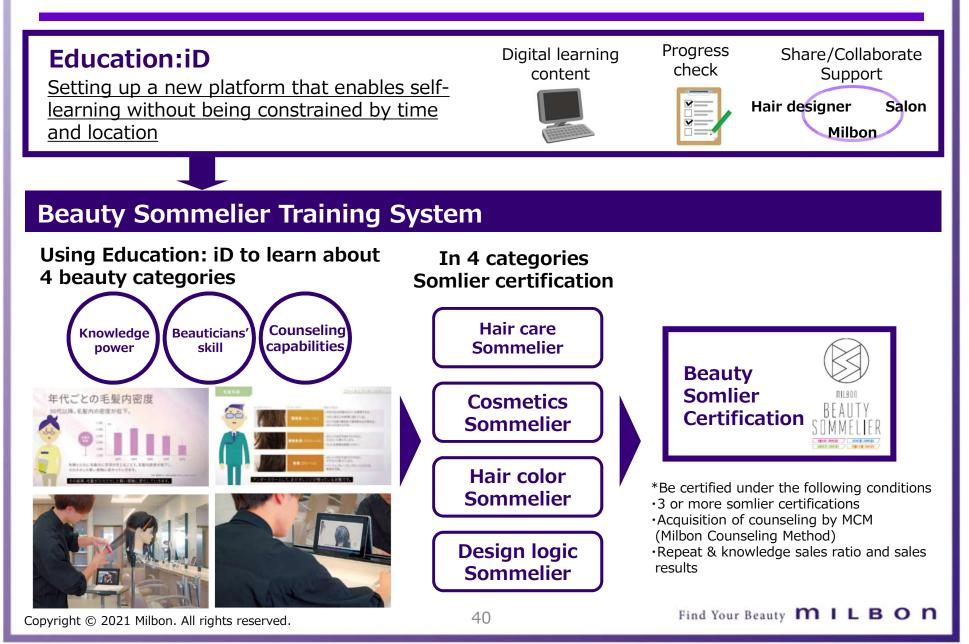
N 1794 (women in 20s to 60s) Milbon survey (September 15, 2020)

Find Your Beauty **MILBON**





2Education: iD/Beauty Sommelier plan



③Milbon Digital Arena/Digital DA

Digital virtual space "Milbon Digital Arena"

Planning to open near-future platforms where design data can be experienced in 3DCG spaces at any time, anywhere, such as various seminars, hair shows, and photo galleries



Digital education event "Digital DA"



Planning to digitize the Milbon's yearly educational event (DA), which is one of Asia's largest educational events to inspire beauticians' design capabilities

④Digital marketing



Traditional marketing data





Public Statistics (Census, etc.)

Population of residentsWorking/commuting population

(Number of people, age, annual household income, consumption amount, etc.)

New digital marketing data



Introduction of a tool that can estimate the visitor population based on GPS information on mobile phone handsets

⇒ Information on current visiting/staying population become available

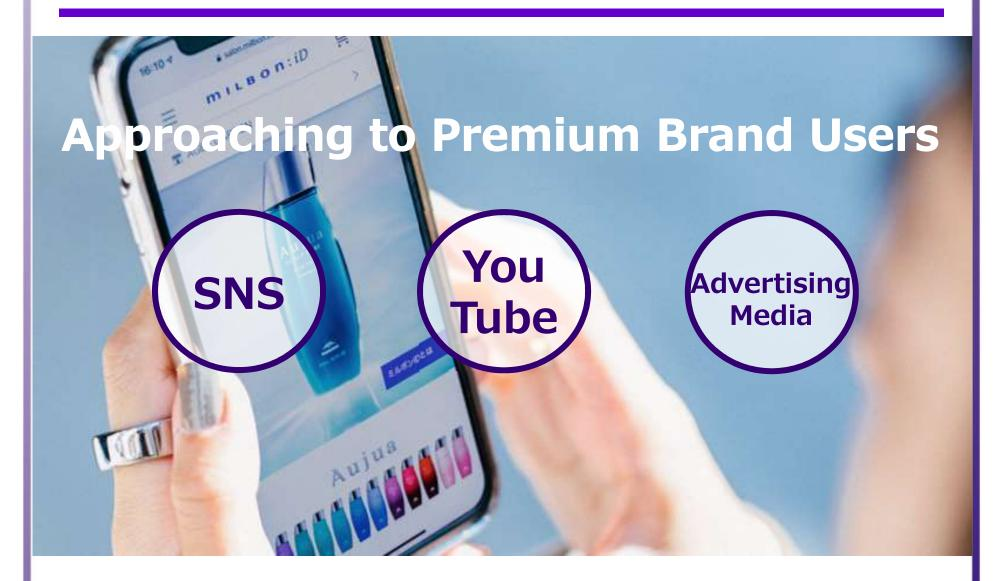
Data by time for designated areas, facilities, and road units

(Number, age, residential/work/visit distinction, place of residence, distance to place of residence)

Data processed in a manner that cannot be specified by individuals is used for telecommunications subscribers approved by mobile phone companies.

Using digital to develop more accurate support for salons

(5) Find Your Beauty PJ [Strengthen awareness of milbon:iD]



⑤Find Your Beauty PJ [Why we go to a salon]



milbon Brand Movie「私たちが美容室へいく理由」

Provide professional beauty value and various information

Copyright © 2021 Milbon. All rights reserved.

Find Your Beauty **MILBON**

Toward the Lifetime Beauty Salon Next Plan

Early 2000

Transforming of the salon management, from <u>perm-</u> <u>centred</u> to <u>hair color-centred</u>

And now New transformation happens = K-shaped starting point

Changing from technique sales-centred to balance between <u>technique sales and knowledge sales</u> becomes the foundation of salon management

= Optimal balance between real and digital

Toward the Lifetime Beauty Salon Next Plan

Changing from technique sales-centred to balance between <u>technique</u> <u>sales and product sales</u> becomes the foundation of salon management

~Toward a New Way of Becoming a Salon~ Community of beauty and mind, and the platforms of the cities

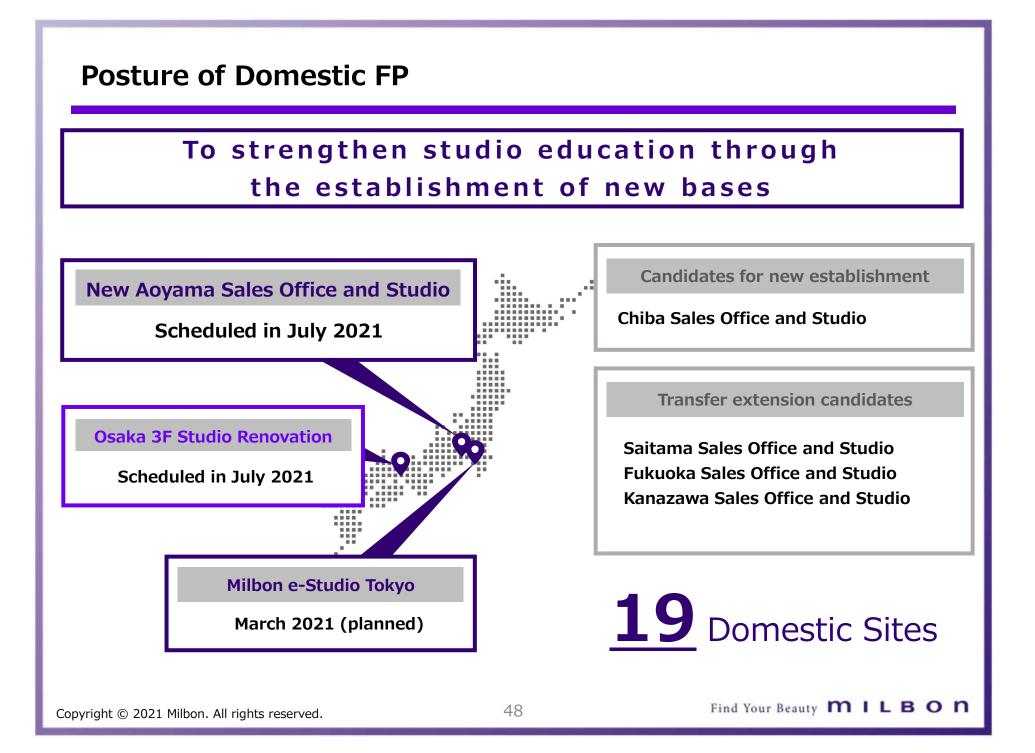


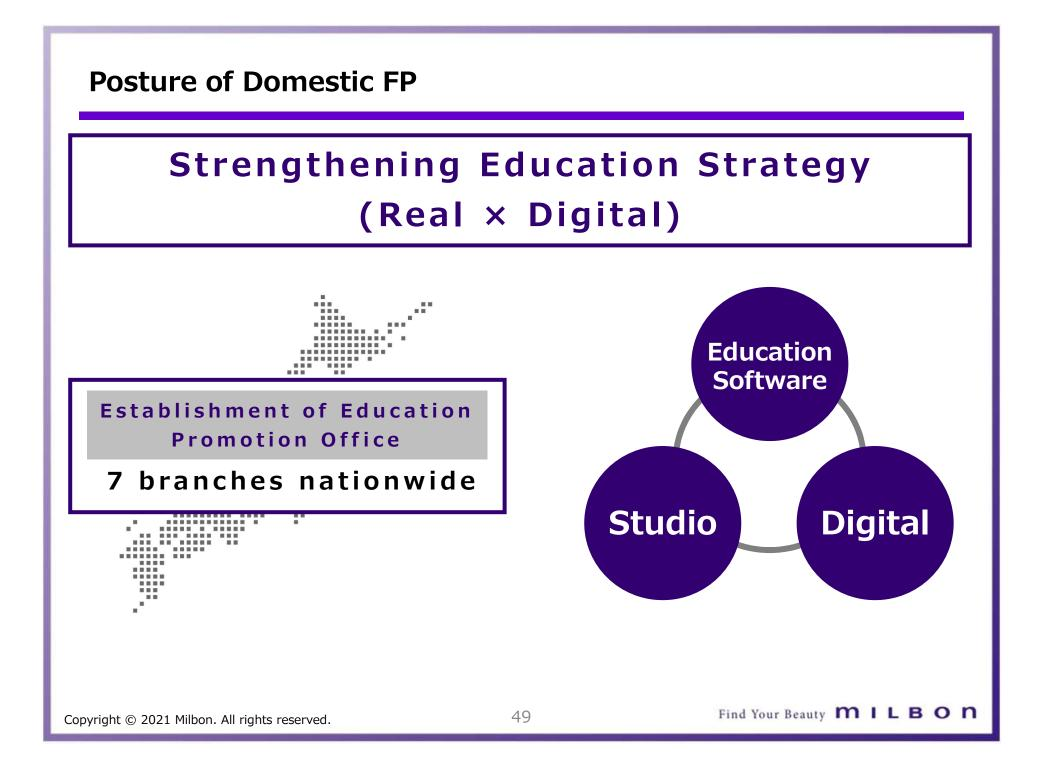
Transition period of Lifetime Beauty Salon 1.5

Social Innovation

> Toward the Lifetime Beauty Salon Next Plan

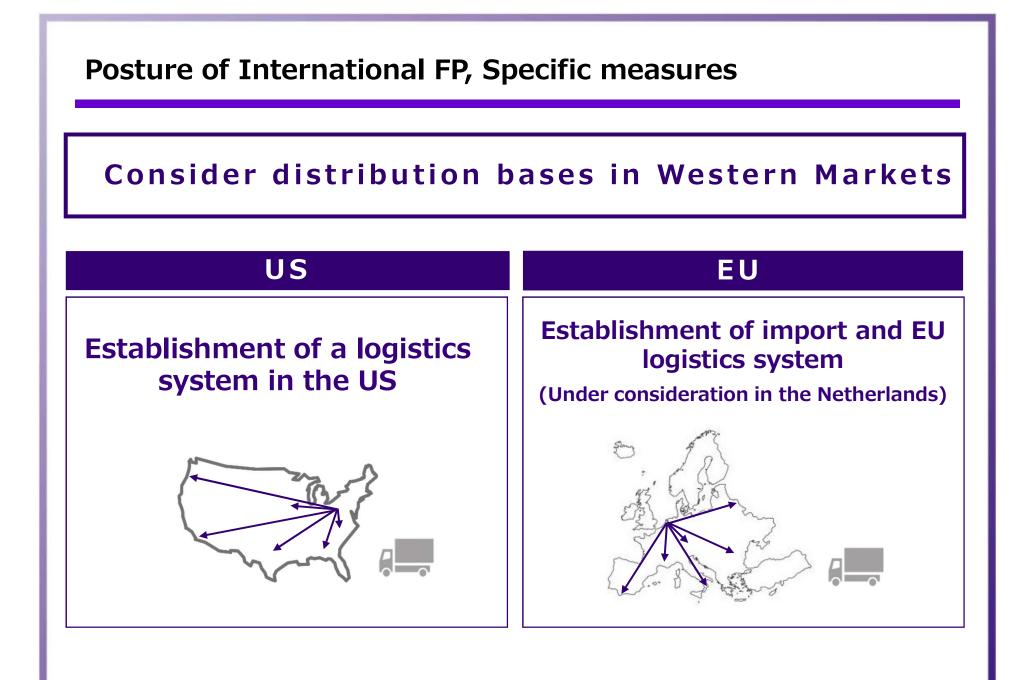






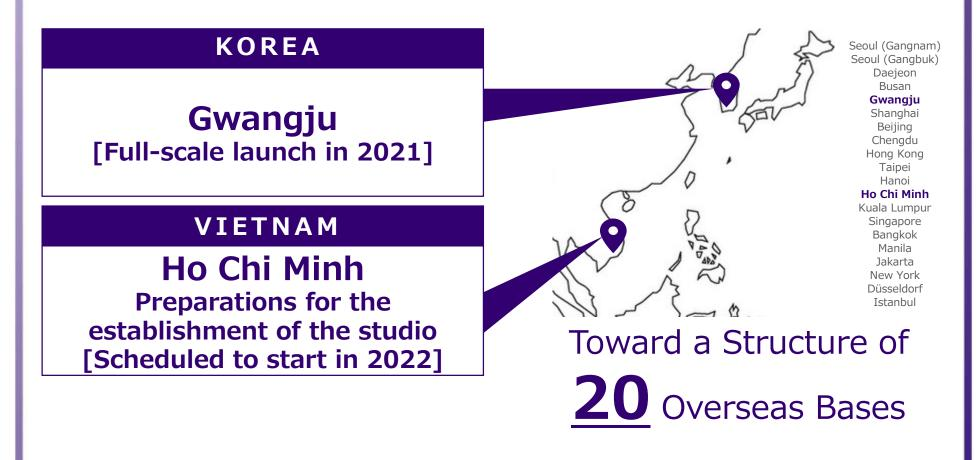
New mainstay products in the first half of 2021

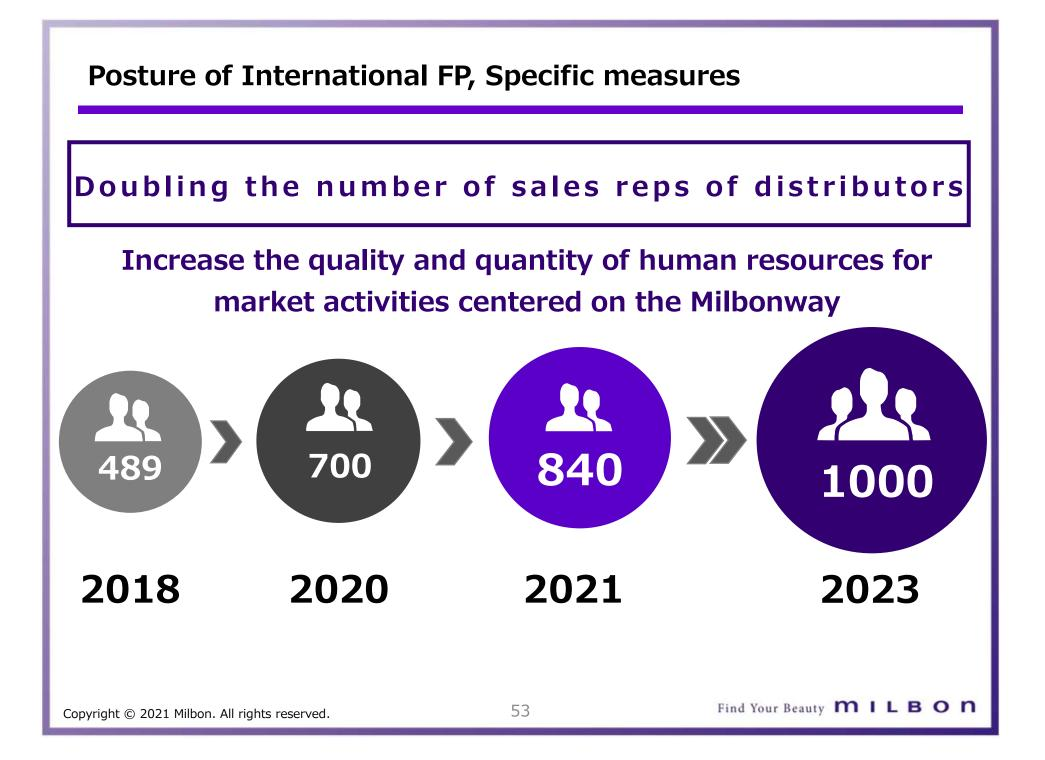
			(Unit:	million yen)
	Category	Product name	Launch month	Target amount
		Aujua Hair Care Series Repairlity Line	February	800
	Premium Brand	Villa Lodola Color Interval Re:Care	January	50
	Brana	Global Milbon Premium Positions	June	400
		Grand Linkage	February	1,200
	Professional	Door Fade Veil	April	50
	Brand	Cronna Ice Spa Shampoo Orange Extra Cool	April	80
		June	500	
	Technical	[Exclusive for International] Neo Liscio Aqua Curl	March	75
	Brand	Ordeve Lucent Line	March	350
	Cosmetic products	Imprea Eyebrow Mascara (7 colors) & Pencil	March	83
	Aujua Hair Care Series Repairlity Line	Imprea Eyebrow Ma	scara & Pencil	
		Interval Re: Care		
Copyri	ght © 2021 Milbon. Al	l rights reserved. 50 Find Yo	ur Beauty m	ILBON

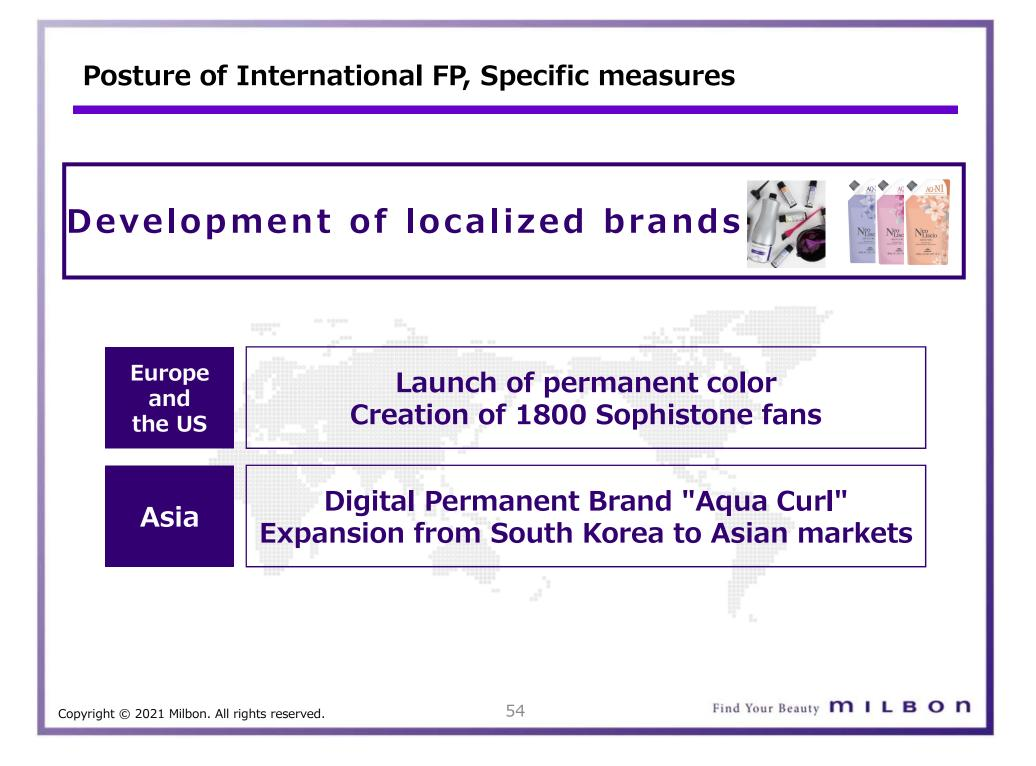


Posture of International FP, Specific measures



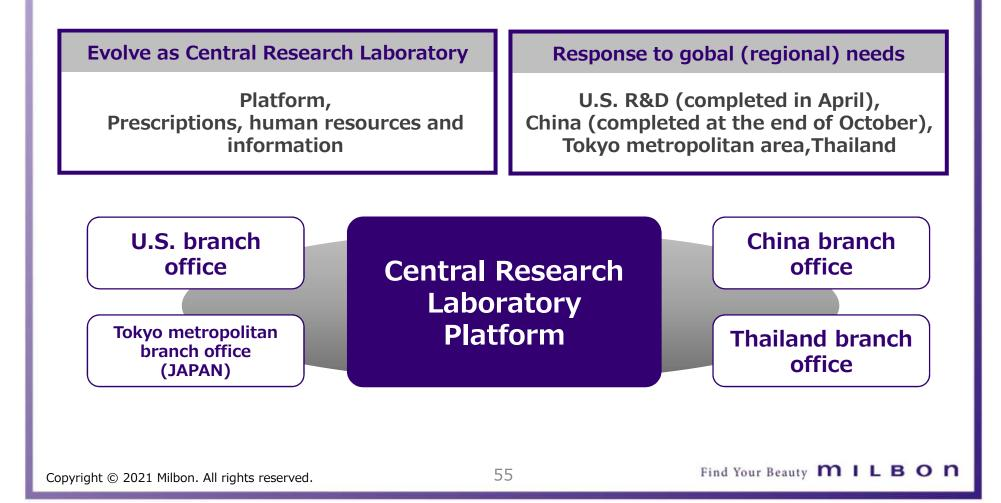






Posture of R&D and Production, Specific measures

Establishment of a Central × Regional R&D system

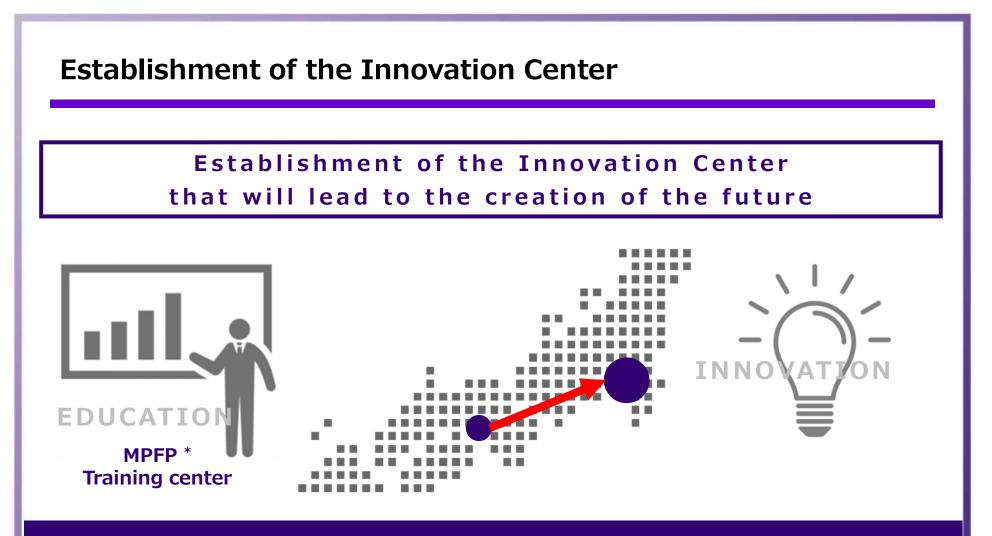


Posture of R&D and Production, Specific measures

Establishment of a global production system

Expansion of the Thai factory	Establish a plant in China
 > system for 100 employees,	 building scheduled [October 2021] hair care operation scheduled [2022] hair color operation scheduled
1.5~2.0 crew shifts > expansion scheduled [December 2021]	[after 2023]

Promote with the cooperation of each division



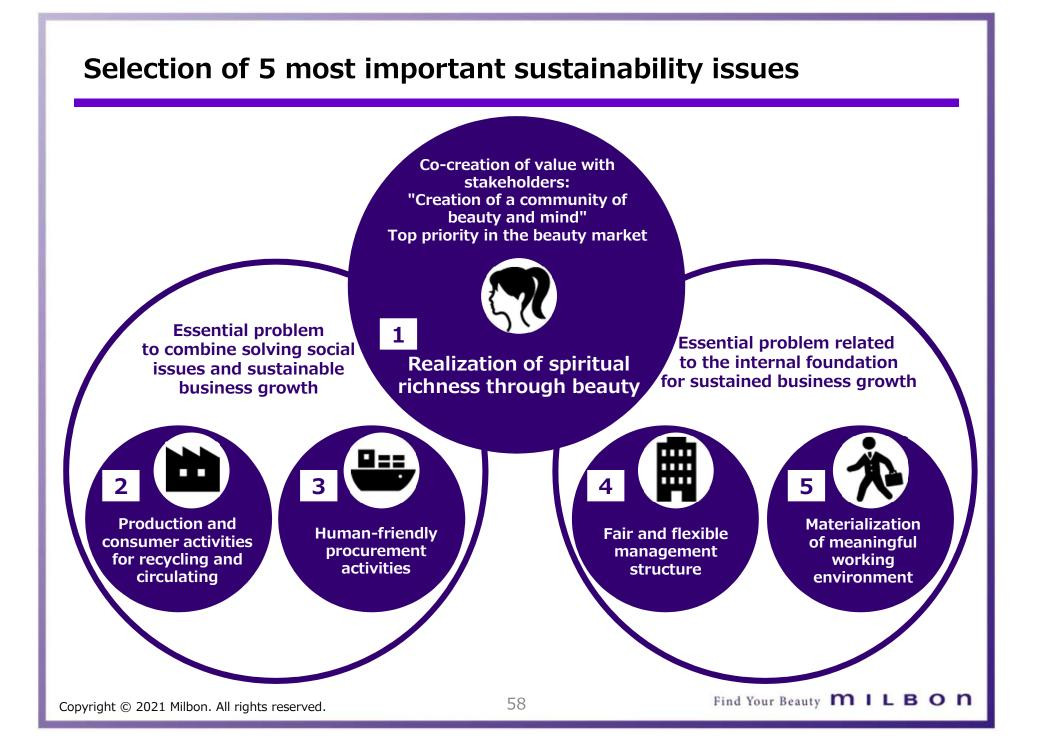
Creating the future, through Relocation of MPFP* training to Tokyo metropolitan area, and Management Strategy × Basic Research(branch offices)

*MP: Milbon Person (Milbon employees)

FP: Field Person (a Milbon salesperson who acquires beauty techniques as well as product knowledge and supports the prosperity of salons)

Copyright © 2021 Milbon. All rights reserved.

Find Your Beauty MILBON



Priority initiatives in SDGs's priority issues

<u>Essential problem</u>	Priority Initiatives	<u>Indicators</u>	Ambitious targets
Co-creation of value w	vith stakeholders: "Creation of a comm	nunity of beauty and mind" Top priority	in the beauty market
1	Development of Lifetime Beauty Partner	Fostering beauticians with expertise (Beauty Sommeliers)	1,000 people (FY 2025)
Realization of spiritual richness through beauty	Improved beauty accessibility	Number of registered stores and customers of official online stores "milbon: iD"	3,000 stores/60,000 peop (End of 2021)
Essential problem to	o combine solving social issues and	sustainable business growth	
2	Realization of recycling-oriented production activities	Develop brands to realize sustainable production processes	* Sequential disclosure
Production and consumer activities for recycling and circulating	Supporting recycling-oriented consumption activities	Development of hair care recycling program	Test marketing at 100 salons (FY 2021)
3	Contributing to improving productivity of baobab oil producers	Sustainability-conscious quality management methods, and progress in educational support for productivity improvement	• To be released (End of 2022)
Human-friendly procurement activities	Ensure traceability of materials to dentify issues for next improvement activities	Risk assessment rate for suppliers	100% implementation (By 2030)
Essential problem re	elated to the internal foundation fo	r sustained business growth	
4	Diversification of composition of the board members and their skills	Progress in appointing outside directors more than a third, and woman executive	Achieved in FY 2021
Fair and flexible management structure	Improving the effectiveness of the board of directors	Progress in selecting of important issues, and improvement activities, through third- party evaluation	* Selected through evaluation results for FY 2021
5 Materialization of meaningful working environment	Building a personnel system that can realize diverse workstyles	Employee survey ratings, Turnover rate	*Set through survey result in "Job pride/satisfaction" "Acceptance of diversity", and Turnover Rate

4 Structural reform themes for sustainable growth

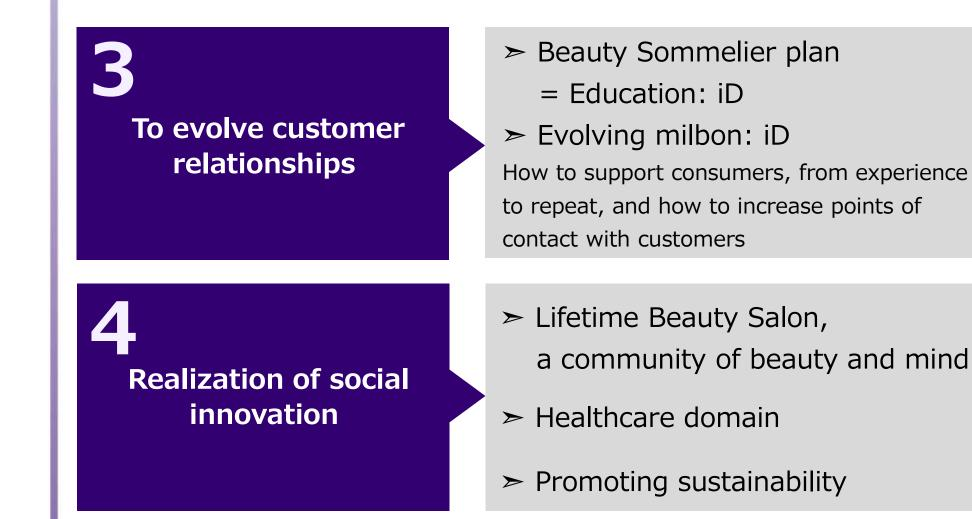
Enhance resilience to uncertain business environment

- ➤ Reducing fixed costs
- ► Improve cash positions
- > Sustainability of the supply chain

Digital utilization (including internal and external companies)

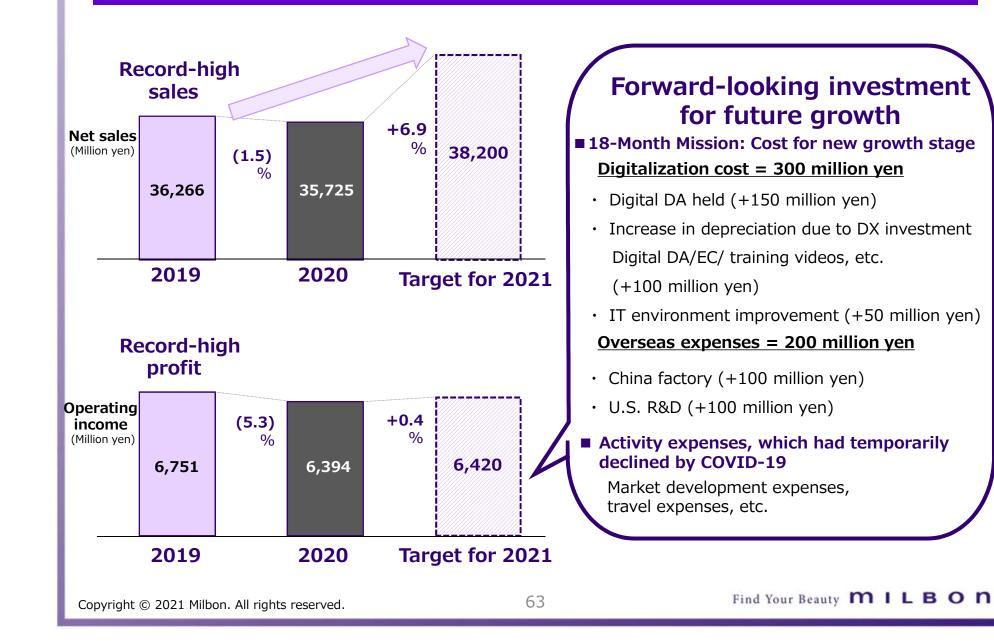
- ➤ Collaboration among companies
 - •Beauty Sommelier plan
 - = Education: iD
 - •Digital DA = DA Inspire & Award
 - •Milbon : iD

4 Structural reform themes for sustainable growth





Target setting for Fiscal Year 2021



Consolidated Targets for Fiscal Year 2021

Statement of Earnings

(Unit: million yen)

	FY 2020 Results	FY 2020 % total sales	FY 2021	FY 2021 % total sales	Increase/ Decrease	Increase/ Decrease
	Results	70 LULAI SAIES	Target	% total sales		ratio (%)
Net sales	35,725	100.0	38,200	100.0	2,474	6.9
Domestic	29,880	83.6	31,318	82.0	1,437	4.8
Overseas	5,844	16.4	6,882	18.0	1,037	17.8
Gross profit	23,385	65.5	25,310	66.3	1,924	8.2
SG & A expenses	16,990	47.6	18,890	49.5	1,899	11.2
Operating income	6,394	17.9	6,420	16.8	25	0.4
Ordinary income	5,791	16.2	5,710	14.9	(81)	(1.4)
Profit attributable to owners of parent	4,204	11.8	4,050	10.6	(154)	(3.7)

Consolidated Targets for Fiscal Year 2021

■ Net Sales by Product Ca	(Unit: million yen)							
	FY 2020 FY 2021 target Increase/ Decrease							
Hair care products	21,135	22,768	1,632	7.7				
Hair coloring products	12,594	13,112	517	4.1				
Permanent wave products	1,372	1,416	43	3.2				
Cosmetic products	360	640	279	77.4				
Others	262	264	1	0.7				

■ Premium Brand Sales (Consolidated Gross Sales), number of salons (Unit: 1

(Unit: million yen)

		FY2019	FY2020 target	Increase/ Decrease	Increase/ Decrease ratio (%)
مىنىت	Sales	7,960	8,655	694	8.7
Aujua	Number of salons* (salons)	4,222	4,600	378	9.0
	Sales	2,975	3,659	683	23.0
Milbon	Number of salons Domestic* (salons)	5,306	6,420	1,114	21.0
	Number of salons Overseas* (salons)	4,610	6,831	2,221	48.2
Villa	Sales	1,101	1,200	98	9.0
Lodola	Number of salons (salons)	10,128	11,000	872	8.6

* Number of salons: Figures for both Japan and overseas are calculated based on yearly shipments.

Consolidated Targets for Fiscal Year 2021

■ Capital expenditures, Depreciation and R&D expenses

Classification		Classification FY 2020		
Capital expenditures		1,917	7,488	
Depreciation and amortization		1,562	1,819	
R&D exp.	Amount	1,581	1,765	
	% to sales	4.4%	4.6%	

FY 2021 CAPEX Main Items

- Established Aoyama Sales Office
- Acquisition of land for of the new training center / the Innovation Centre
- Milbon Digital Arena (Digital virtual space system)
- Salon education video platform
- Expansion of the Thai factory
- Factory construction in China

Return to shareholders

Shareholder Return < Dividend Forecast>

(Unit: yen)

	FY2019	FY 2020	FY 2021 Forecast
End of 2Q	27	27	28
End of FY	29	29	28
Total	56	56	56



Statements concerning the future such as the earnings forecasts given in this document are based on information currently in the possession of the Company and on assumptions that the Company considers reasonable.